5/31/74

# SPORE PRINTS

BULLETIN OF THE PUGET SOUND MYCOLOGICAL SOCIETY 200 Second Ave N, Seattle Washington 98109 MAY 1974 Number 102





# FIELD TRIP REPORTS

Tolt River Trip - April 13-14 - by Bill Pollard

The first outing of PSMS for the year 1974 was a success in terms of weather, view and mushrooms. Verpas could be found within one-half mile (in any direction) of the camp except within the city limits of Carnation (we didn't look there).

On the debit side, and no thanks to the easter burny or internal revenue, our campers and hunters were conspicuous by their absence - only 46 couples showed up.

This new campground is very special, only  $25\frac{1}{2}$ miles from the Pollard ElRancho, dedicated last Jan. has the latest powder room facilities, including hot showers and electrical outlets. Located at the junc tion of two rivers there were cottonwoods everywhere The ranger leaned over backwards to make us welcome - even to lending us the key to the gate.

Thanks to the bunny and Mary Hochwalt and her three baskets of easter eggs we were swarped with the deviled hen fruit. The country also looks good for a fall outing.

### Squire Creek Trip - Apr. 20-21 - by June & Harley Perkins

It was a very pleasant and profitable weekend from the standpoint of mushrooms found. Everyone found Verpas and there were quite a few Helvella Gigas found.

We were the first to use the campground this season and it was sort of primitive - no water, fallen limbs, etc. - but we managed very nicely with the ingenious help of everyone, especially our cohosts Nettie & Jack Laycock, also Pauline and Bill Pollard, and heating and lighting by Doug Carmichael.

We were also honored by our new president and his wife, Milt & Louise Grout and family. We had 51 for potluck with dinner entertainment by the Western Mushroom Picker Gone Hippie and his Accordion, Frank Rentz. Thanks again to everyone for their help.

# FIELD TRIPS by Martin Hansen

Thanks to the hosts and enthusiastic members for making our field trips huge successes.

June and Harley Perkins found the Squire Creek shelter an awful mess and spent Friday evening with the help of the Pollards, I believe, cleaning the place up for us. What a fine job they did.

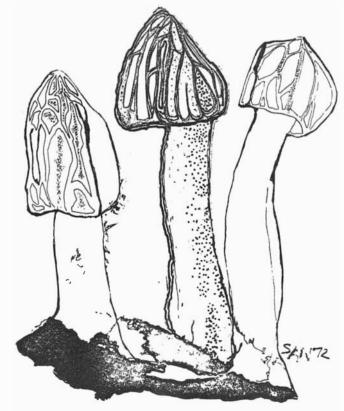
New field trips are as follows:


May 11 & 12 Thunderbird Park. Five miles east of Monroe on the south side of the

Skykonish River, on Ben Howard Road. Shelter, showers with hot and cold running, hookups with water, sewer, and electric at about \$2.50 for campsite per day, with hookup \$3.00, dump station 75¢; those who don't stay there but appear for viewing the collection table, potluck, or otherwise, 50¢ per visitor per day. These are last year's prices.

May 25,26,27 Crystal Springs Forest Camp. Go 10 miles past Snoqualmie Summit on Hwy. 90 and take exit marked Stampede Pass and you're there. Watch for mushrcom signs.

June 8 & 9 Clear Lake. About 7 miles east of White Pass on U.S. 12. Watch for mushroom signs.





## CALENDAR

- May 11 & 12 Thunderbird Park Field Trip
- May 13 Membership meeting Monday 8:00 pm
- May 20 Milt Grout's Spring Class begins 7:30 - 9:00 Science Theater
- May 20 Board Meeting, Monday 8:00 pm

May 25,26 & 27 Crystal Springs Field Trip

- May 25 Deadline for Spore Prints news
- June 8 & 9 Clear Lake Field Trip
- June 10 Membership meeting Monday 8:00 PM

BOARD NEWS

H.R. H.

During the Board of Trustee meeting held in April the purpose and function of every standing committee was explained and committee assignments for next year were made.

A lengthy discussion about next year's banquet ensued which delayed the appointment of a banquet chairman until a future date.

# Membership Meeting

Monday, May 13, 1974, 8:00 pm Eames Theater Pacific Science Center.

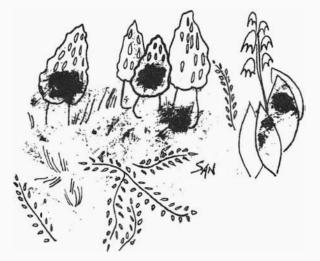
MOREL INTRIGUE - Once again we rear our tasty little heads and challenge you to find us. To assist you the Morel Committee of the P.S.M.S. has consented to present a "Show & Tell Program" at the May regular meeting. They will show you what we look like and tell you where and when we were found. They will tell you their methods of studying us and show you the progress they have made in trying to discover our innermost secrets.

If you have any questions about us, they will attempt to answer them. See you at the May meeting. - Margaret Dilly, Chr.Morel Committee

## BOARD NOTES

A nearly new slate of officers and board members took over the reigns at the  $P_{\circ}S_{\circ}M_{\circ}S_{\circ}$  and below is a list of the standing committees for your reference.

Standing Committees Meetings. . Margaret Dilly Education . . Scott Chilton Annual Exhibit . . . Bill Pollard & Jack Orth Membership . . . Sonja Cox Publications . Sigrun Budnik Mailing . . Virginia Kessner Book Sales . . . Helen Wasson Bulletin . . . . Hildegard Hendrickson Historical Librarian . . Judy Roger House . . "Tak" Mochizuki Publicity . . . Pam Kowalski Photography . . Joy Spurr Field Trips . . . Martin Hansen Duties of Officers . . Lester Baribo Planning . . . Howard Melsen Arts & Crafts . . Elsie Gathcomb



# MOREL COLLECTING

### by Margaret Dilly

It is morel collecting time again, and once more we are recruiting assistance from all of you. We have the bags — Do you have the morels? We are looking for morels collected from the  $N_{\circ}E_{\circ}$ ,  $S_{\circ}E_{\circ}$ ; and  $S_{\circ}W_{\circ}$  areas of the State.

Just a reminder ONLY FRESH SPECIMEN - NO VERPAS If you don't have an official bag - any bag with the information below on it - will do:

Your Name Phone# Date fo	und
--------------------------	-----

Locality \_\_\_\_\_ Elevation \_\_\_\_ Environment \_

After you have marked the bag, shake the dirt from the morel (do not cut the morel please) and place it in the bag on a piece of white paper. Then contact one of the morel committee members listed below:

George Rafanelli RO 7 - A	4408
1776 S. Columbian Way, Seattle 98107	
Charlie and Virginia Kessmer CH 2 -	1305
11826 10th S. Seattle 98168	
Fred and Helen Wasson CH 3 - (	6173
16545 Des Moines Way S. Seattle 98148	
Claude & Margaret Dilly SU 2 - 3	8511
3055 N.W. 60th, Seattle 98107	
Jim Bennett SU 4 - 0	6236
3023 N.W. 63rd, Seattle 98107	
Dorothy Henderson LA 5 - 1	9379
6826 55th Ave.N.E., Seattle 98115	
Bell Swaffield 244 - 2	2559
17708 42nd Ave.S., Seattle 98188	
Howard & Fay Melsen 778 - 3	8191
23106 58th Ave.W. Mt.Lk.Terrace98043	
Joy & Roger Spurr 723 - 7	2759
6076 52nd Ave. So. Seattle 98118	



### BANQUET OPINIONS SOUGHT

H.R. H.

The Board of Trustees wants to know what kind of banquet the members of PSMS would like to have next March - so they can give it to you. Now is your chance to speak up. State your likes and dislikes. Be heard. As G.B.S. said, more or less, (it was G.B.S. wasn't it?) you'd best see to it that you get what you like or you'll have to like what you get.

Please call one of the following: Kathleen Tracey at SU3-0859 (after 5 pm); Dr. Patricia Winter at 485-4264 (after 10 am); or Dorothy Conway at 631-2891

Now get on the phone and call one of them.



The fieldtrip photos in this issue were provided by Ed Cantelon

# BEGINNERS AND GENERAL REFRESHER CLASS

Taught by Milt Grout and Bob Ramsey

The spring class in mycology will be given in the Science Theater in the Pacific Science Center (logated on the ground level, a short distance south of the Eames Theater). The first class will be held on May 20th, 1974 at 7:30 pm. There will be five sessions on Mondays from 7:30 - 9:00 pm, excluding May 27th (Memorial Day) and June 10th (Membership Meeting).

While the class will be designed with the beginner in mind, it should also be a good refresher for the more experienced collector. The common genera will be studied with slides, text and other visual aids.

There is no charge for the spring class.



L to R: Bill Pollard - Beverly Bourgeois -Pauline Pollard - Frank Rentz - Evelyne Rentz -Howard Melsen - Joe Hendrickson - Monte Hendrickson - Hildegard Hendrickson - Andy Hendrickson Ed Cantelon - Ella Cantelon - Togie

# NEW, ALL NEW EDITOR

by A.H.

Our new Sporeprints Editor is the charming and capable Hildegard Hendrickson. Treat her nicely or we shall come back and haunt you. That means getting things in on time and legibly written. Please no impassioned last minute telephone calls; editors have enough to do without trying to read their own handwriting. (This applies to everyone but Martin Hansen who gets preferential treatment as our Mushroom Forecaster.)

Also, contrary to popular opinion the Editor does not have anything to do with membership or whether or not you got your bulletin this month; this is the province of the Membership lady Sonja Cox and the Mailing lady Virginia Kessner, respectively.

If we have offended or misused you in the course of the past year or two, we're (probably) sorry. On the other hand, we've had the pleasure of meeting a lot of fine people and the news has, usually, gone out. As you were!

# Is Mushroom Collecting Most Dangerous Sport?

Mushroom- collecting h a s been called the most dangerous of all outdoor sports. It won't be if you play by the rules, marketing specialists point out.

Mushrooms have a definite fruiting season in Wisconsin and that season is May and June. To insure safe collecting of morel mushrooms this spring, these suggestions are offered:

Know precisely and positively what you're after. For information on identifying species of mushrooms, see your local county extension agent.


Collect only one species at a time, or keep each species in separate baskets.

Only fresh young specimens are suitable for food. After a mushroom matures and begins to deteriorate, its edible qualities likewise deteriorate.

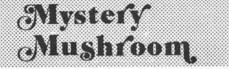
Keep your collection as clean as possible. Pick the entire fruiting body so you're positive it is the right kind. Then trim off the lower parts and clean off any dirt before placing it in a basket.

Keep mushrooms in the shade and as cool and well ventilated as possible until you get home. Do not place mushrooms in plastic bags because they cause mushrooms to sweat and disintegrate rapidly. Bacteria a n d veasts can cause great damage in a few hours on a hot day.

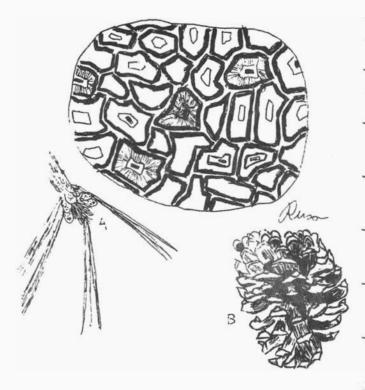
Clean, process or cook your mushrooms as soon as possible after you get home.



MIXED UP MUSHROOM — Dr. Leland Paddock found this oddity among meadow mushrooms. The lower one was growing normally; the top one, attached by the cap and upside down, had its stem growing in the air. - Evening News photo.







SPORES: Yellow brown to olive brown

DIMENSIONS: Surface Cracked into warts, 3 - 6" dia

FLESH: White, olive brown when spores matured

SEASON: Spring or Fall

HABITAT: on ground under conifers, especially pinus ponderosa (see FIG. A; B) on the eastern slopes of the Cascades.

pp. 162 - 163. The Savory Wild Mushroom, U. of W. Press, ANSWER: Calboviste Subsculpts. Source: McKenny/Stuntz

Mystery Mushroom and text by S. Kennedy.

# Tick problem solved by air deprivation

What do you do when you meet a tick?

It's not a matter of eti-quette. You don't have to be

polite. But it doesn't pay to be too abrupt, either. Ticks should be handled with care. Should one settle down for a feast on a tender bown for a reast of a tender part of your anatomy, it would be improper just to yank it off. The tick will probably re-taliate by leaving its head under your skin, causing you much misery for days much misery for days.

The theory behind removing a tick is to deprive it of air, causing it to remove its head from your skin more or

nead from your skin more or less voluntarily. Since the tick breathes through its body when it is feeding, it is recommended that you cover its body with something which will inhibit its breathing.

This could be nail polish remover, alcohol or a heavy oil.

It is important that the tick

be given time to become dised enough to remove its head from your skin.

Of course, the best defense against ticks is prevention. Many times ticks will wander around one's anatomy for hours before a particularly succulent spot appeals to them. This gives the potential victim time after an outing to take off his clothes and exam-ine himself thoroughly. Of course, the clothes used for the outing should not be put back on since they could be harboring ticks.

narooring ticks. Ticks are not to be taken lightly. Their bites can be-come infected easily, especia' ly if you scratch them.

From a September 1973 issue of Fishing and Hunting News; submitted by Jennie Schmitt